

Access Switch



AS-04, AS-08 and AS-16 Enclosure



APS-01 Power Control Accessory for Access Switch

FEATURES

- 4 to 152 RS232 serial ports
- Up to 19.2 Kbps port speeds
- 2 Control input ports on AS-04/08/16/24/32
- 6 Control input ports on AS-24M (Master)
- Control port option for Modem and/or Telnet/Ethernet
- Non-cryptic English prompts, user definable
- Select port by name or port number
- Connect to any async RS232 device control port
- APS-01 power control accessory is available
- Industrial temp operation, -40° to +75° C
- Password protected
- 120, 220 VAC, 12, 24, 48 and 125 VDC options

DCB ACCESS SWITCH AND OTHER EQUIPMENT

The DCB Access Switch enables remote management of any RS232 controlled device. When using in-band network management (with or without SNMP), you can't get into the remote equipment to manage it at the most critical time, when the network is down. By using an Access Switch and a dial-in modem or a telnet connection to the Access Switch, you are assured of a direct route to all remote equipment. You can troubleshoot and reconfigure as needed.

DESCRIPTION

The DCB Access Switch is an ASCII character controlled switch used to connect one to six RS-232 async control devices 4 or more, (up to 152) async ports. Connection is made by entering the port number or port name. Disconnection is via entering a control code or lowering an RS-232 control lead. Either the port being controlled or the originating control port can lower a control lead to force a disconnect.

The DCB Access Switch can be used to access any async device, up to 19.2 Kbps, from a terminal or PC, locally, via dial up or over a network. The standard Access Switch has RS232 serial ports. A dial-up modem and/or Ethernet module are available as options. The Access Switch is especially suited for accessing DCB modems, DSUs, multiplexers and hubs locally or via modems or telnet from a remote location.

The Access Switch is available in 4, 8, 16, 24, 32 ports and the expandable AS-24M version. Units with 32 or less output ports have two input (controlling) ports; larger ones have 6. The AS-24M is a 24 channel master unit with six input ports and 24 output ports. The AS-24M can be expanded by attaching up to four AS-32S slave units. The AS-32S increases the Access Switch to 56 ports, 88 ports, 120 ports or 152 ports.

The Access Switch has a minimum of two input ports allowing both local control and remote dial-in access. All input ports can be active at the same time. The user accessing the switch always gets positive feedback. Before connect and after disconnect, the Access Switch gives the user an "Access >>" prompt. Port switching requires no cryptic code entry. Ports can be accessed by name or by port number.

If the devices being accessed can be forced to lower an RS-232 control lead on command, as is the case with DCB modems, DSUs, multiplexers and frads, disconnection can be via hardware disconnect. This makes the switch 100% data transparent, suitable for use between devices transferring binary data. Data transparency also insures that no control codes inadvertently cause disconnection.

DCB Access Switch

SPECIFICATIONS

General

AS-04 4-port model
AS-08 8-port model
AS-16 16-port model
AS-32 32-port model
AS-32S 32-port slave for AS-24M (master)

Input Control Ports

AS-04, 08, 16, 24, 32 - 2 ports


AS-24M - 6 ports

Option for 1 control port with Modem for dial in and/or single port Terminal Server for telnet connection


Output (Controlled) Ports

AS-04 4-ports
AS-08 8-ports
AS-16 16-ports
AS-32S 32-port expansion for AS-24M

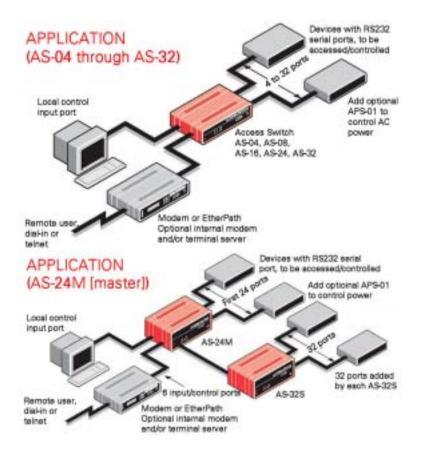
System sizes: 4, 8, 16, 24, 32, 56, 88, 120, 152 ports



Rear view of DCB Access Switch AS-08 (8 port)



Rear view of DCB Access Switch AS-32 (32 port)



Port Specifications

Data Format: 1 start, 8 data, 1 stop bit

Indicators

Power

AS-24M "Master" LED

AS-32S "Slave" LED, port range

Operational Commands

Help Screen Disconnect Connect Show Port ID Enter Setup Set Parity Port On (power) Port Off (power) Port Cycle (power)

Configuration Commands

Set PasswordShow StatusSet Port IDShow Port IDsSet RateShow Connections

Set Disconnect String Help Screen

Set Prompt Reset, Keep Memory Reset, Clear Memory Bye (Exit Setup)

Options

Internal modem

Internal 1-port terminal server for telnet access

Physical/Electrical/Environmental

Power requirements: AS-04 120 or 220 VAC wall transformer.

AS-08, 16, 24, 32, 24M 100-250 VAC, 50-60 Hz

AS-04, 08, 16 - 10 1/4" x 9 3/4" x 2 1/4"

AS-24, AS-24M, AS-32 - 10 1/4" x 9 3/4" x 4 1/2"

Optional 12, 24, 48 or 125 VDC power

Optional rack mount assembly

Operational Temperature: -40° to +75° C Storage Temperature: -50° to +75° C Humidity: <95% Non-condensing



Data Comm for Business, Inc.

2949 CR 1000 E Dewey, IL 61840

Voice 8004DCBNET

(800.432.2638) 217.897.1331

Fax 217.897.1331 Email <u>info@dcbnet.com</u>

Web http://www.dcbnet.com